Enel Américas Fact Sheet H1 2022



- Integrated utility company with operations in South and Central America;
- > With presence in Generation, Networks and Services businesses
- > Listed in Santiago Stock Exchange and Electronic Stock Exchange
- Net Zero target to reach carbon neutrality by 2040

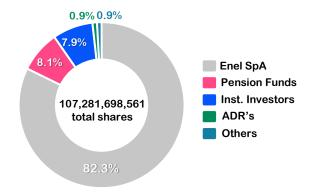








Enel Américas Shareholders¹



Stock Presence(1)-(2)





MSCI
S&P Dow Jones
Indices
A Division of S&P Global



ESG Solutions

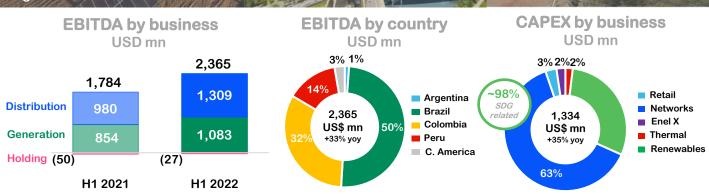
(1): As of June 30, 2022; (2): As of the date of this report, the NYSE delisting operation was completed and Enel Américas no longer has ADRs.

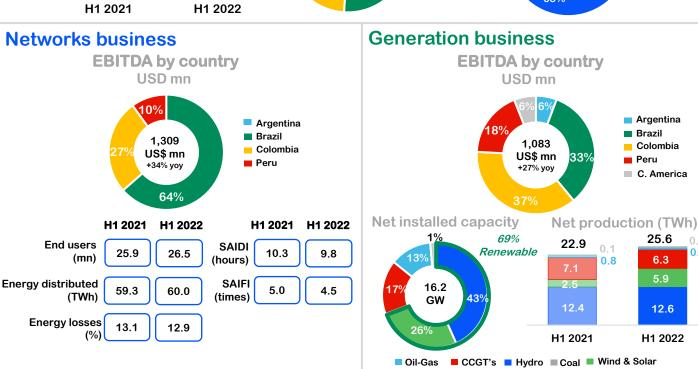
Market Presence - As of June 2022

Market Fresence – As of June 2022											
Generation	Argentina Brazi		Colombia	Peru	C. America	Total					
Installed Capacity (MW)	4,419	5,245	3,625	2,294	646	16,229					
Energy Sales (GWh)	5,016	23,257	9,141	5,981	1,578	45,873					
Net production (GWh)	5,015	7,235	6,888	4,583	967	25,588					
Networks	Argentina Brazil		Colombia	Peru C. America) Total					
Clients (mn)	2.6	18.6	3.8	1.5	N.A.	26.5					
Energy distributed (GWh)	8,514	39,958	7,418	4,146	N.A.	60,036					
Energy losses	18%	13%	7%	9%	N.A.	13%					
	Generation Installed Capacity (MW) Energy Sales (GWh) Net production (GWh) Networks Clients (mn) Energy distributed (GWh)	Generation Installed Capacity (MW) Energy Sales (GWh) Net production (GWh) Networks Argentina Clients (mn) 2.6 Energy distributed (GWh) 8,514	GenerationArgentinaBrazilInstalled Capacity (MW)4,4195,245Energy Sales (GWh)5,01623,257Net production (GWh)5,0157,235NetworksArgentinaBrazilClients (mn)2.618.6Energy distributed (GWh)8,51439,958	Generation Argentina Brazil Colombia Installed Capacity (MW) 4,419 5,245 3,625 Energy Sales (GWh) 5,016 23,257 9,141 Net production (GWh) 5,015 7,235 6,888 Networks Argentina Brazil Colombia Clients (mn) 2.6 18.6 3.8 Energy distributed (GWh) 8,514 39,958 7,418	Generation Argentina Brazil Colombia Peru Installed Capacity (MW) 4,419 5,245 3,625 2,294 Energy Sales (GWh) 5,016 23,257 9,141 5,981 Net production (GWh) 5,015 7,235 6,888 4,583 Networks Argentina Brazil Colombia Peru Clients (mn) 2.6 18.6 3.8 1.5 Energy distributed (GWh) 8,514 39,958 7,418 4,146	Generation Argentina Brazil Colombia Peru C. America Installed Capacity (MW) 4,419 5,245 3,625 2,294 646 Energy Sales (GWh) 5,016 23,257 9,141 5,981 1,578 Net production (GWh) 5,015 7,235 6,888 4,583 967 Networks Argentina Brazil Colombia Peru C. America Clients (mn) 2.6 18.6 3.8 1.5 N.A. Energy distributed (GWh) 8,514 39,958 7,418 4,146 N.A.					

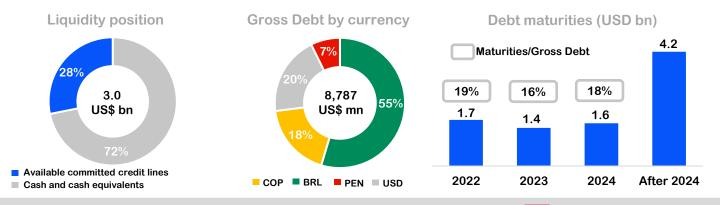
Consolidated Financial Data		ESG Ratings		Credit Rating - Investment Grade		
(US\$ mn)	H1 2021	H1 2022	Agency	Rating	International	
Revenues	6,750	•	MSCI	AA (Scale from CCC to AAA)	Standard & Poor's	BBB- / Stable
EBITDA	1,784	2,365	FTSE Russell	4.1 pts (Scale from 0 to 5)	Fitch Ratings	BBB+ / Stable
(US\$ mn)	FY 2021	H1 2022	S&P Dow Jones	85 pts (Scale from 0 to 100)	Moody's	Baa2 / Stable
Total assets	34,959	37,873	SAP DOW Joiles	65 pts (Scale Irolli o to 100)		Dual / Gubio
Net debt	5.870	6,644	Moody's ESG	56 pts (Scale from 0 to 100)	Local	
Net debt/EBITDA	1.4x		Refinitiv	84 pts (Scale from 0 to 100)	Fitch Ratings	AA+(cl) / Stable
(4) Carbon Disclosure Project			CDP ⁽⁴⁾	B (Scale from D to A)	Feller Rate	AA / Stable











Enel Américas Fact Sheet H1 2022

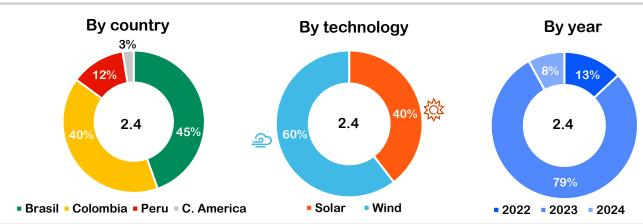


Figures as of June 2022

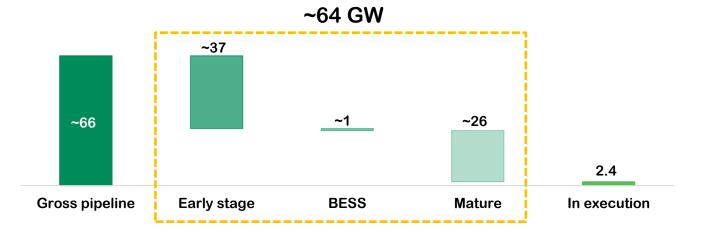


Generation business

Projects in execution (GW)



Gross Pipeline (GW)



Networks business

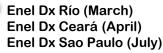
2023 2024







Next tariff reviews





Enel Colombia

2022