Enel Américas 9M 2017 results





Highlights of the period and recent events

EBITDA of USD 2,135 m, an increase of 18.1% vs 9M 2016.

Net of one-offs and fx effect EBITDA would have increased by 19.1%

Net Income of USD 657 m, a decrease of 12.1% vs 9M 2016.

Net of one-offs would have increased by 1.4%

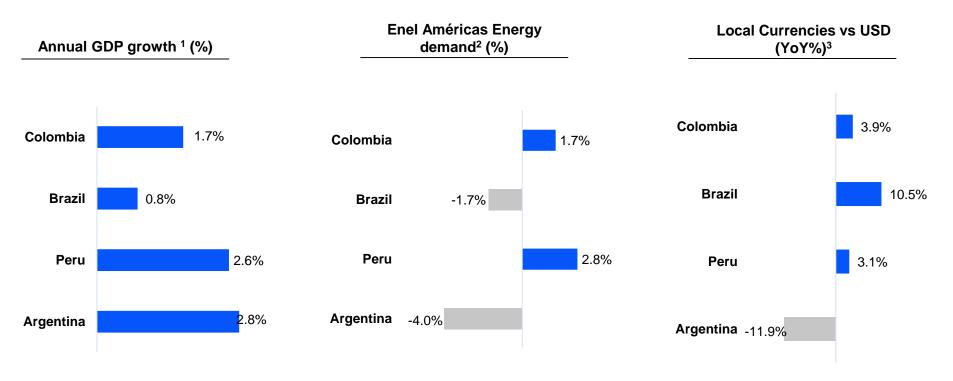
Efficiencies announced in the Strategic Plan in November 2016 almost completed

Recent acquisitions of Volta Grande and minorities in Enel Dx Perú confirm our growth strategy

Enel Américas included in the Dow Jones Sustainability Chile Index and in the FTSE4Good Index

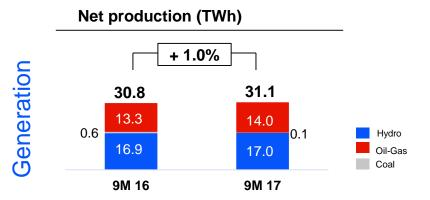


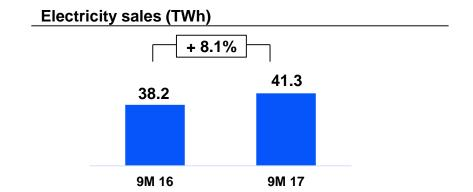
Market context in the period

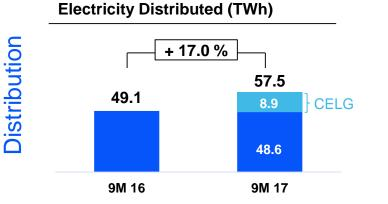


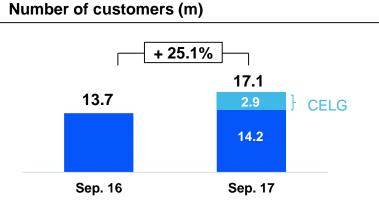
enel

Operating highlights





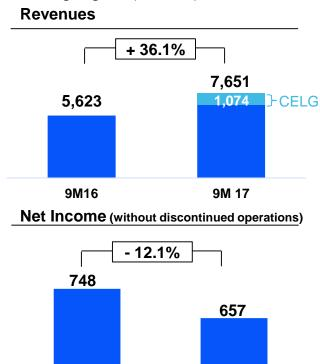


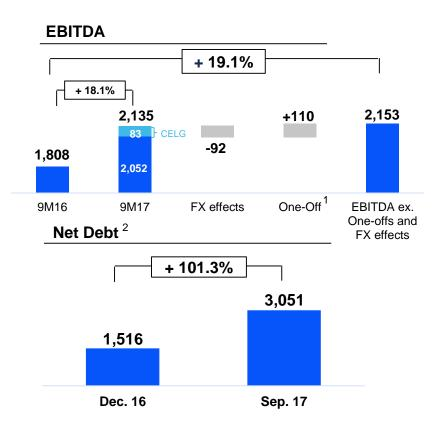




Financial highlights (US\$ m)

9M 16

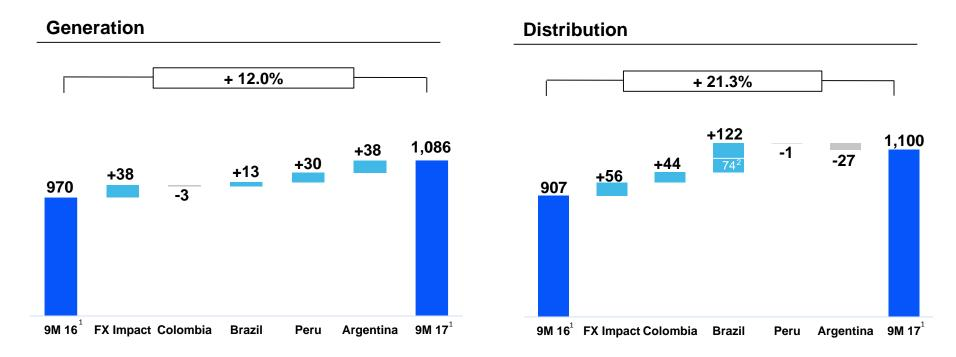




9M 17



Group EBITDA evolution by business and country (US\$ m)



^{1.} Not including Services & Holding (USD 51 m).

ene

Focus on Colombia (US\$ m)

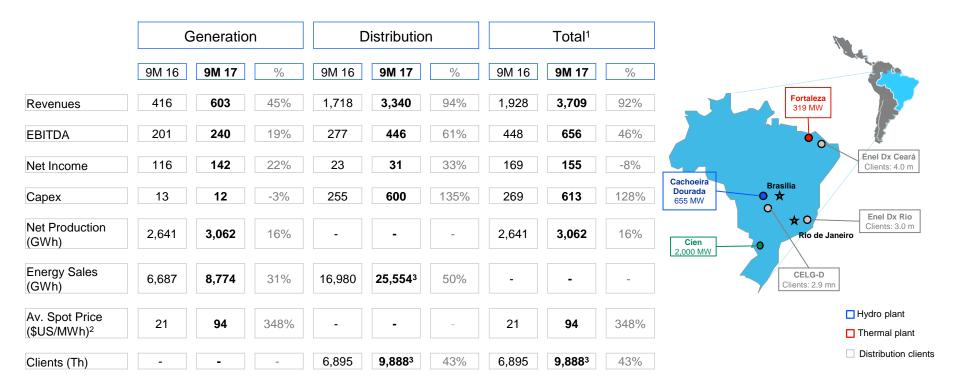
	G	Generation		Distribution			Total ¹		
	9M 16	9M 17	%	9M 16	9M 17	%	9M 16	9M 17	%
Revenues	906	862	-5%	989	1,143	16%	1,711	1,771	4%
EBITDA	504	521	3%	330	389	18%	834	911	9%
Net Income	206	232	13%	136	158	16%	342	390	14%
Capex	37	39	5%	138	157	14%	175	196	12%
Net Production (GWh)	11,355	11,364	0%	-	-	-	11,355	11,364	0%
Energy Sales (GWh)	13,825	13,635	-1%	10,105	10,276	2%	-	-	-
Av. Spot Price (\$US/MWh)	119	34	-71%	-	-	-	119	34	-71%
Clients (Th)	-	_	-	2,931	3,315	13%	2,931	3,315	13%

^{. &}quot;Total" including Holding and Services adjustments.

^{2.} On October 1, 2016, Empresa de Energía de Cundinamarca (EEC) merged with Codensa, adding clients to Codensa.



Focus on Brazil (US\$ m)



 [&]quot;Total" including Holding and Services adjustments.

Southeast /Central-west region.

^{3.} Includes CELG-D (8,855 GWh of energy sales and 2,894 thousand of clients as of September, 2017).



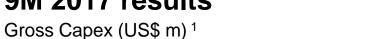
Focus on Peru (US\$ m)



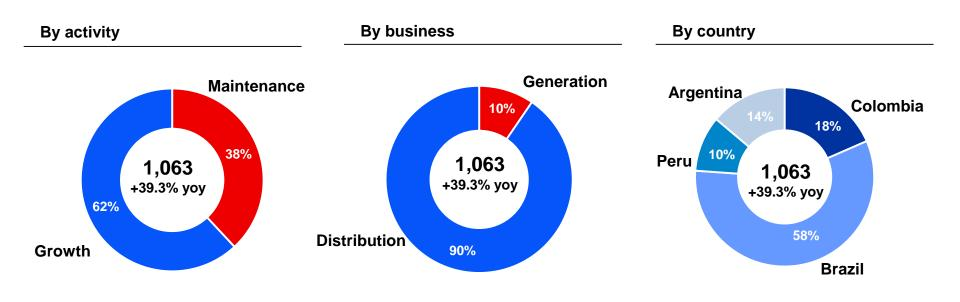
enel

Focus on Argentina (US\$ m)





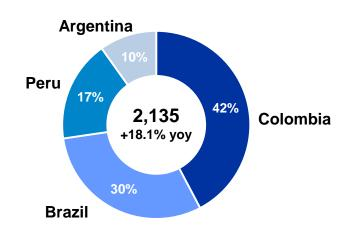




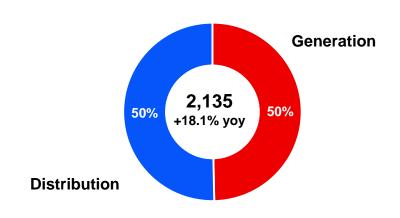


EBITDA breakdown (US\$ m)

EBITDA by country

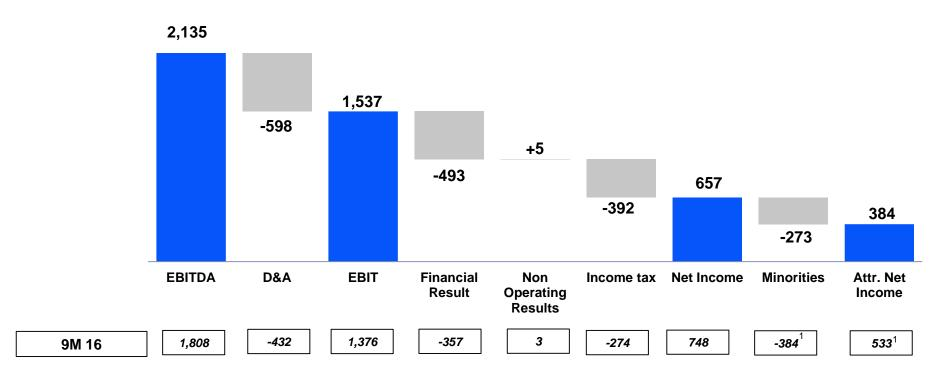


EBITDA by business



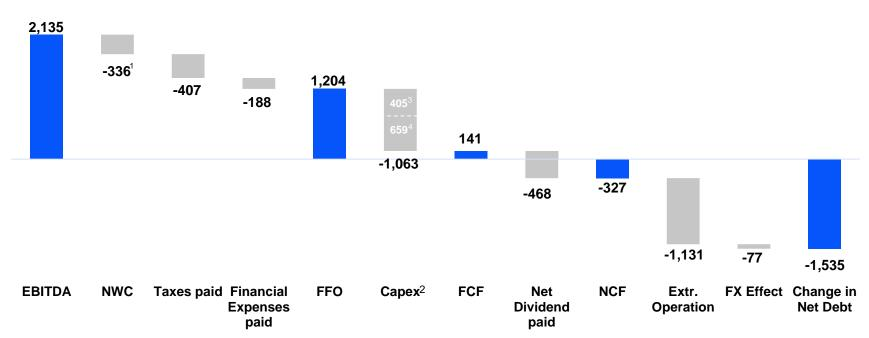


From EBITDA to Net income (US\$ m)



ene

Free cash flow (US\$ m)



CELG NWC contribution: USD 107 m.

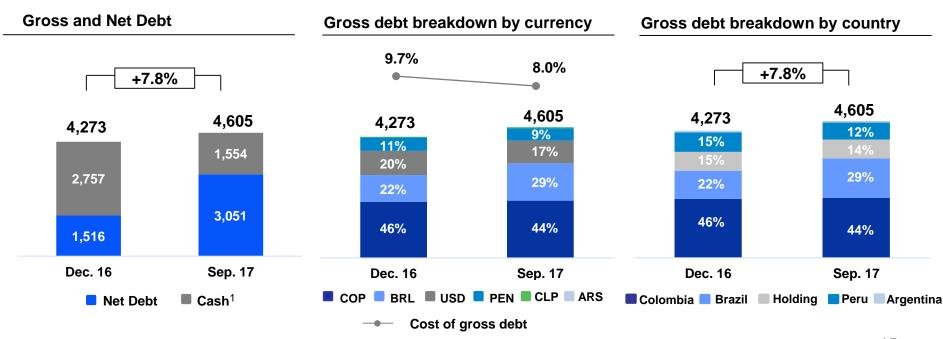
4. Growth Capex.

[.] Capex accrued gross of contributions and connections fees. Differences between Capex accrued and Capex paid are included in the NWC.

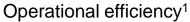
^{3.} Maintenance Capex.

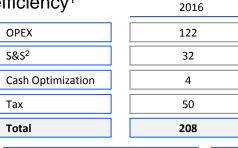


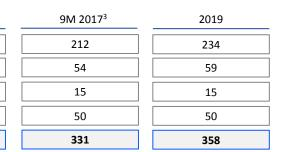
Gross debt breakdown (US\$ m)



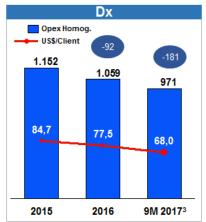


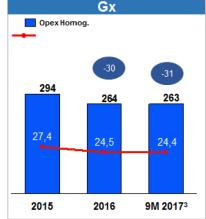






% accomplished as of 2017 ³
91%
92%
100%
100%
92%







Already accomplished more than 90% of total efficiencies announced

^{1.} MUSD net of inflation and Fx changes

^{2.} Staff and Services

^{3.} Annualized value.



Dow Jones Sustainability Chile Index and FTSE4Good Index

Dow Jones
Sustainability
Chile Index

On September, 6th 2017 Enel Américas has been selected as an index component of the Dow Jones Sustainability Chile Index (DJSI). This index is a recognition of corporate sustainability leadership within industry.

MEMBER OF

Dow Jones Sustainability Indices

In Collaboration with RobecoSAM (



On July, 27th FTSE Russell (the trading name of FTSE International Limited and Frank Russell Company) confirmed that Enel Américas has been independently assessed according to the **FTSE4Good** criteria, and has satisfied the requirements to become a constituent of the FTSE4Good Index Series. Created by the global index provider FTSE Russell, the FTSE4Good Index Series is designed to measure the performance of companies demonstrating strong Environmental, Social and Governance (ESG) practices. The FTSE4Good indices are used by a wide variety of market participants to create and assess responsible investment funds and other products.



Closing remarks: highlights

Almost 20% of EBITDA growth

More than 90% of target efficiencies for 2019 already achieved

We continue with our growth strategy by acquiring 380 MW Hydro power plant Volta Grande in Brazil and 7.5% of minorities in Enel Dx Perú

Now Member of Dow Jones Sustainability Chile Index and FTSE4Good Index

Exhibits



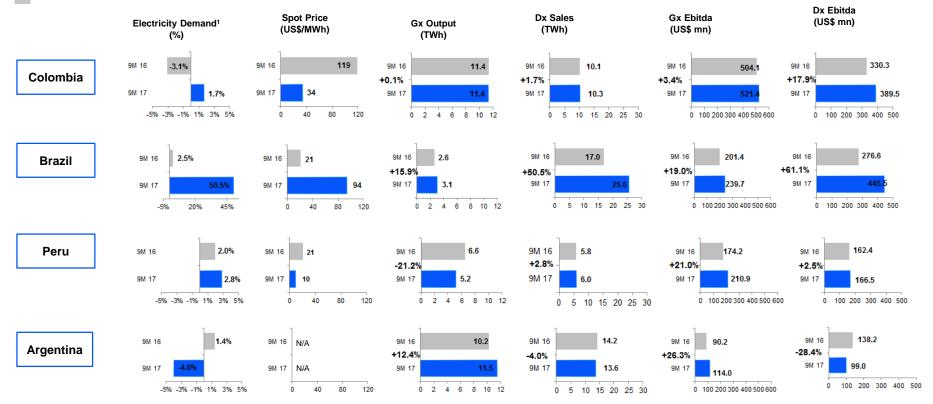
Financial Statements reported (US\$ m)

	9M 2016	9M 2017	Δ YoY
Revenues	5,623	7,651	36.1%
Contribution Margin	2,807	3,342	19.1%
EBITDA	1,808	2,135	18.1%
EBIT	1,376	1,537	11.7%
Net Financial Income	-357	-493	43.0%
Others	3	5	56.7%
Taxes	-274	-392	43.0%
Group Net Income (before dis.)	748	657	-12.1%
Américas Group Net Income	917	657	-28.4%
Attributable to Shareholders	533	384	-28.0%
Gross Capex	763	1,063	39.3%
Net Debt (FY 2016 vs 9M 2017)	1,516	3,051	101.3%

Operating Exhibits 9M 2017



Business context in 9M 2017 v/s 9M 2016







Net installed capacity and Total net production: Breakdown by source and geography

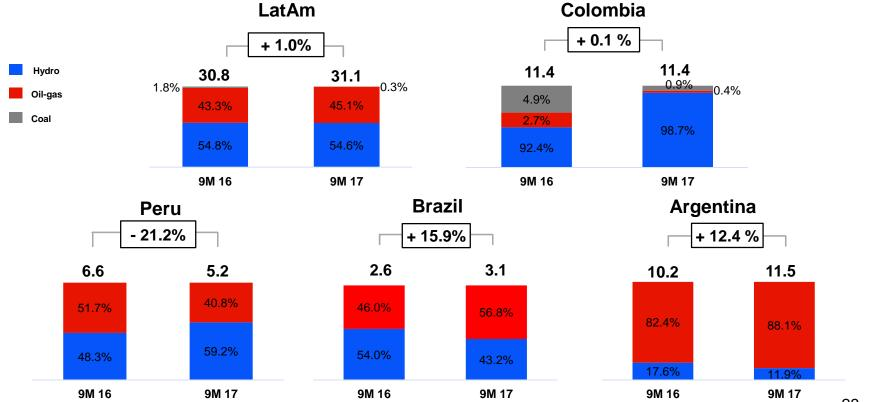
Net installed capacity (MW)						
MW	Hydro	Oil-Gas	Coal	Total		
Colombia	3,056	187	224	3,467		
Peru	778	1,201	0	1,979		
Brazil	655	319	0	974		
Argentina	1,328	3,091	0	4,419		
Total	5,817	4,797	224	10,838		

Total net production (GWh)						
GWh	Hydro	Oil-Gas	Coal	Total		
Colombia	11,216	44	104	11,364		
Peru	3,065	2,109	0	5,174		
Brazil	1,322	1,739	0	3,062		
Argentina	1,372	10,113	0	11,486		
Total	16,976	14,006	104	31,085		

Operating Exhibits 9M 2017



Production mix (TWh)



Operating Exhibits 9M 2017



Distribution companies

Distributor	Clients	Energy sold (GWh)	Energy losses (%)	City, Country	Concession area (km²)	Next tariff revision
Codensa	3,314,587	10,276	7.8%	Bogota, Colombia	14,456	2018 ¹
Enel Dx Rio	3,010,626	8,204	20.4%	Niteroi, Brazil	32,615	2018
Enel Dx Ceará	3,983,617	8,494	13.3%	Fortaleza, Brazil	148,825	2019
CELG Distribución	2,894,098	8,855	11.8%	Goiás, Brazil	377,000	2018
Enel Dx Perú	1,392,346	5,973	8.4%	Lima, Peru	1,517	2018
Edesur	2,524,494	13,642	12.5%	Buenos Aires, Argentina	3,309	2017 ²

^{1. 2014} process is still pending. It is expected to start the process by 1Q 2018.

^{2.} New tariff scheme in Argentina in place from February 01st, 2017.

Financial Exhibits 9M 2017



Liquidity and credit profile

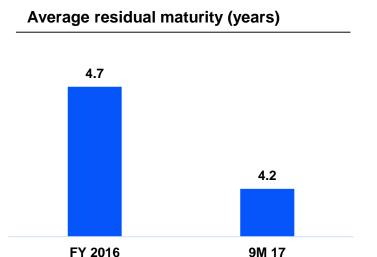
Liquidity (US\$ m)	Amount	Outstanding	Available
Committed credit lines	285	0	285
Cash and cash equivalents ¹	1,554	0	1,554
Total liquidity	1,839	0	1,839

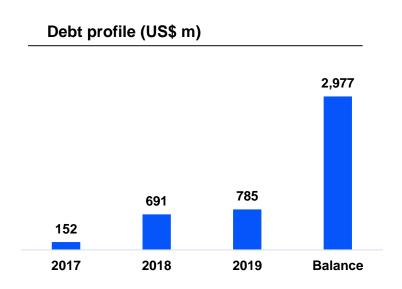
Credit Profile as of Oct. 2017	S&P	Fitch	Moody's
LT international debt	BBB	BBB+	Baa3
LT local debt	-	AA -(cl)	-
Outlook (Int'I)	Stable	Stable	Stable
Shares	-	1st Class Level 1	-

Financial Exhibits 9M 2017



Debt maturity







Disclaimer

This presentation contains statements that could constitute forward-looking statements within the meaning of the Private Securities Litigation Reform Act of 1995. These statements appear in a number of places in this announcement and include statements regarding the intent, belief or current expectations of Enel Américas and its management with respect to, among other things: (1) Enel Américas' business plans; (2) Enel Américas' cost-reduction plans; (3) trends affecting Enel Américas' financial condition or results of operations, including market trends in the electricity sector in Chile or elsewhere; (4) supervision and regulation of the electricity sector in Chile or elsewhere; and (5) the future effect of any changes in the laws and regulations applicable to Enel or its subsidiaries. Such forward-looking statements are not guarantees of future performance and involve risks and uncertainties. Actual results may differ materially from those in the forward-looking statements as a result of various factors. These factors include a decline in the equity capital markets of the United States or Chile, an increase in the market rates of interest in the United States or elsewhere, adverse decisions by government regulators in Chile or elsewhere and other factors described in Enel Américas' Annual Report and Form 20-F. Readers are cautioned not to place undue reliance on those forwardlooking statements, which state only as of their dates. Enel Américas undertakes no obligation to release publicly the result of any revisions to these forward-looking statements.



IR Team

•	Rafael De La Haza, Head of IR	+56 2 2353 4682
•	Jorge Velis – IR Santiago de Chile Office	+56 2 2353 4552
•	Itziar Letzkus – IR Santiago de Chile Office	+56 2 2353 4681
•	Gonzalo Juarez – IR New York Office	+1 (212) 520-1025
•	María Luz Muñoz - Executive Assistant	+56 2 2353 4682

ir.enelamericas@enel.com

For further information, visit our IR site at:

www.enelamericas.com

